

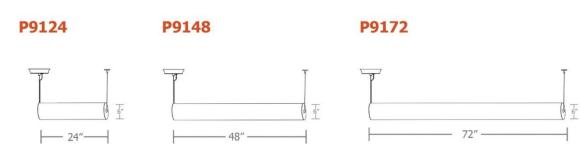


i.rod.6.hrz™5-slider

your lighting rep has recommended the **i.rod.6.hrz**™ cylinder pendant for your project Let's take a quick look:



sizes and lumens






- P9124 (24") / 1200 3200 Im (custom lumens)
- P9148 (48") / 2400 6450 Im (custom lumens)
- P9172 (72") / 3600 9100 Im (custom lumens)



construction

canopy mounted driver, constant current, field maintainable, universal input (120-277v), 0-10v controllable to 1% dimming.




.100" thick aluminum end cap in matte white

mounts to 7.7"dia. spun aluminum driver canopy in matte white finish. two 3ft/6ft stainless steel cables with field adjustable grippers allowing for exact desired mounting height. non power feed leg has 2" matte white canopy. flexible planar LED lighting sheet wrapped around extruded aluminum core provides totally even luminance



performance

Statistics						
Description	Symbol	Avg	Max	Min	Max/Min	Avg/Min
i.rod.4.hrz	+	29.1 fc	41.7 fc	22.0 fc	1.9:1	1.3:1



- 10' x 10' x 10'H space
- 80/50/20 reflectances
- bottom of fixture at 8' aff
- FC readings at 2.5' aff
- layout conducted using P9172 7500 lumens (HX) output unit





www.impactltg.com

- spec sheet and color chart
- photometric files and BIM models
- built to order in Saint Louis, MO, USA
- 4-week lead time

